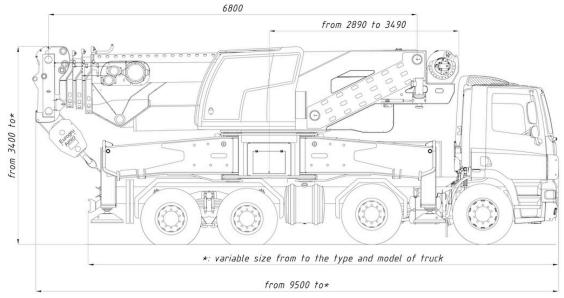
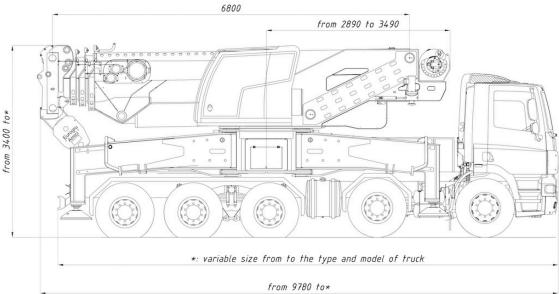
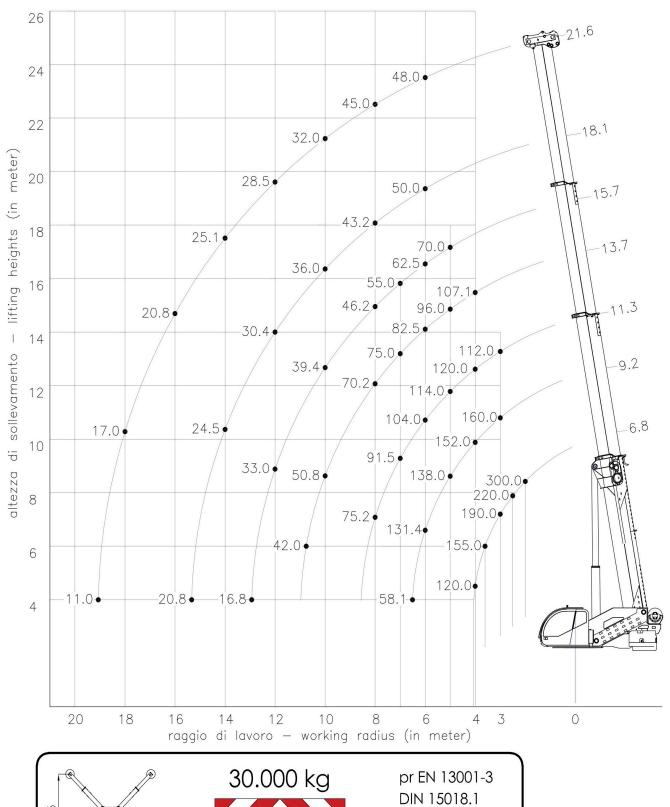
## EuroGru Amici 300.24

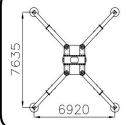





- Road Weight 43.500 Kg (without Counterweight)
- Can be installed on truck 8 x 4 or 10 x 4 \* 6 axel for exceptional towing
- Maximun Capacity 300 ton
- Maximun Boom Height 24 metri
- Winch by 118 kN for single line with variable displacement motor
- Counterweight 30,0 ton modular with self installing at 100%
- Head Boom offsetable with hydraulical system in 4 positions
- Drive and steering in upper cabin and with radioremote control
- LMI Load Limiter Indicator of last generation with video cameras
- Indicator pressure and load outriggers in crane cab
- Can be installed the remote control with display for LMI
- Choice of many optional

## EuroGru Amici 300.24







DIN 15018.1 DIN 15019.2 Portate in ton Capacity in ton